

Model 72992 SMB JACK R/A CRIMP, RG174, 188, 316



Model 72992 SMB JACK R/A CRIMP, RG174, 188, 316

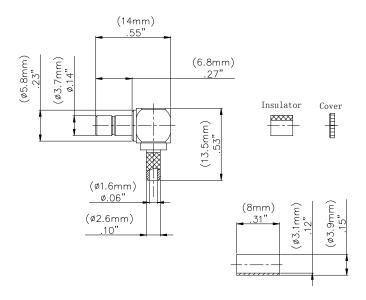
Snap-on coupling and small size for fast connect and disconnect.

Features

- DC 3 GHz bandwidth.
- Meets MIL-C-39012, IEC 60169-1Q, BS9210N0007, NFC93650, CECC 22130.
- Small size and durability for RF coaxial applications.
- Precision machined and gold-plated for low loss.

Materials

- Body is machined brass with gold plating.
- Center contacts Plug is gold plated brass and Jack is gold plated beryllium copper.
- High quality PTFE insulators.
- Crimp Ferrules are nickel plated copper.
- Silicone rubber gaskets.



Specifications

Impedance	50 Ω	
Frequency Range	cy Range DC - 3 GHz	
VSWR	1.3 max.	
Working Voltage	250 Vrms max.	
Dielectric withstand voltage	750 Vrms	
Center / Outer contact resistance	6 / 1 mΩ	
Number of insertions	500 cycles min.	
Insulation resistance	1,000 MΩ min.	
Temperature Range	-65° C to 165° C, -85° F to 329° F	

Ordering Information

Model: 72992

Description: SMB JACK R/A CRIMP, RG174, 188, 316

USA: Sales: 800-490-2361

Technical Support: technicalsupport@pomonatest.com

Fax: 425-446-5844

Europe: 31-(0) 40 2675 150 **International**: 425-446-5500

Where to Buy: www.pomonaelectronics.com

All dimensions are in inches. Tolerances (except noted): $.xx = \pm .02$ " (.51 mm), $.xxx = \pm .005$ " (.127 mm). All specifications are to the latest revisions. Specifications are subject to change without notice. Registered trademarks are the property of their respective companies. D2003430 REV 001



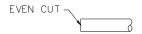
Model 72992 SMB JACK R/A CRIMP, RG174, 188, 316

Cable Types and Crimp Die Information

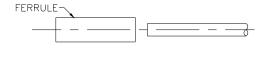
Connector Model #	Cable Groups	Crimp Die Cavity Size for Outer Ferrule
72992	RG174, 188, 316	.128 (3.3)

Cable Assembly Instructions

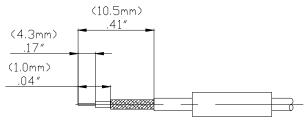
1. CUT CABLE END EVENLY AND PERPENDICULAR



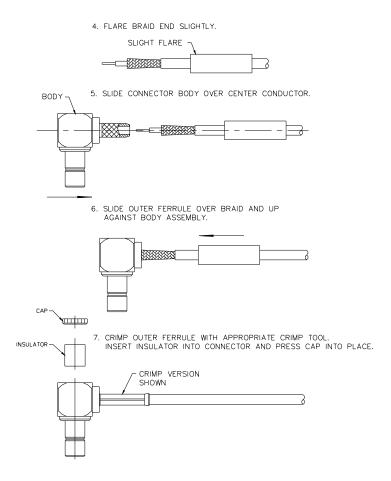
2. SLIDE OUTER FERRULE OVER CABLE END.



3. STRIP CABLE JACKET, BRAID, AND DIELECTRIC TO SPECIFICATION LENGTHS.



RECOMMENDED STRIP LENGTHS



USA: Sales: 800-490-2361

 $\label{thm:component} \textbf{Technical Support} \\ \underbrace{\textbf{technical support@pomonatest.com}}_{} \\ \\ \underline{\textbf{technical Support}} \\ \underbrace{\textbf{pomonatest.com}}_{} \\ \\ \underline{\textbf{technical Support}} \\ \underline$

Fax: 425-446-5844

Europe: 31-(0) 40 2675 150 **International**: 425-446-5500

Where to Buy: www.pomonaelectronics.com

All dimensions are in inches. Tolerances (except noted): $.xx = \pm .02$ " (.51 mm), $.xxx = \pm .005$ " (.127 mm). All specifications are to the latest revisions. Specifications are subject to change without notice. Registered trademarks are the property of their respective companies.

D2003430 REV 001